

TARGETS: 05 IPSC TARGETS | 1 NO SHOOT | 2 IPSC MINI POPPERS

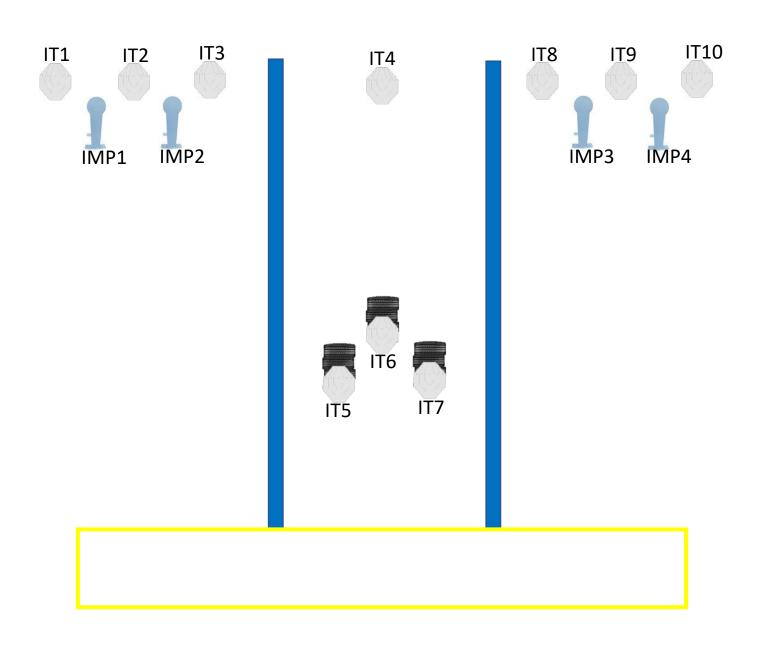
NUMBER OF ROUNDS TO BE SCORED: 12

START POSITION: HEELS TOUCHING ONE OF THE START LINES, AS

DEMONSTRATED BY R.O.

TIME STARTS: AUDIBLE SIGNAL

PROCEDURE: AT THE SIGN, ENGAGE TARGETS FROM WITHIN THE DESIGNATED



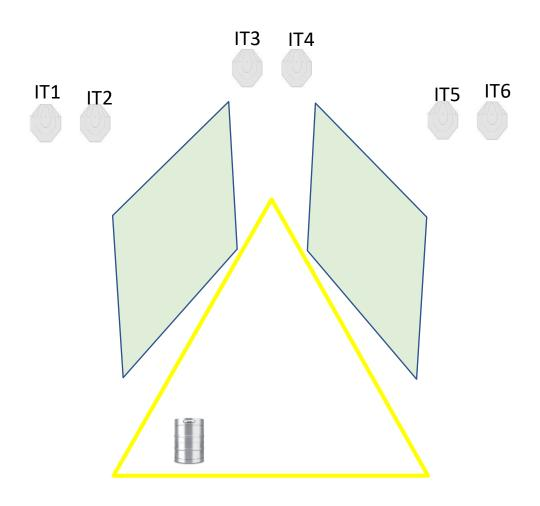
TARGETS: 10 IPSC TARGETS | 4 IPSC MINI POPPERS

ROUNDS TO BE SCORED: 24

START POSITION: INSIDE THE DEMARKED AREA, AS DEMONSTRATED BY R.O.

TIME STARTS: AUDIBLE SIGNAL

PROCEDURE: AT THE SIGN, ENGAGE TARGETS FROM WITHIN THE DESIGNATED



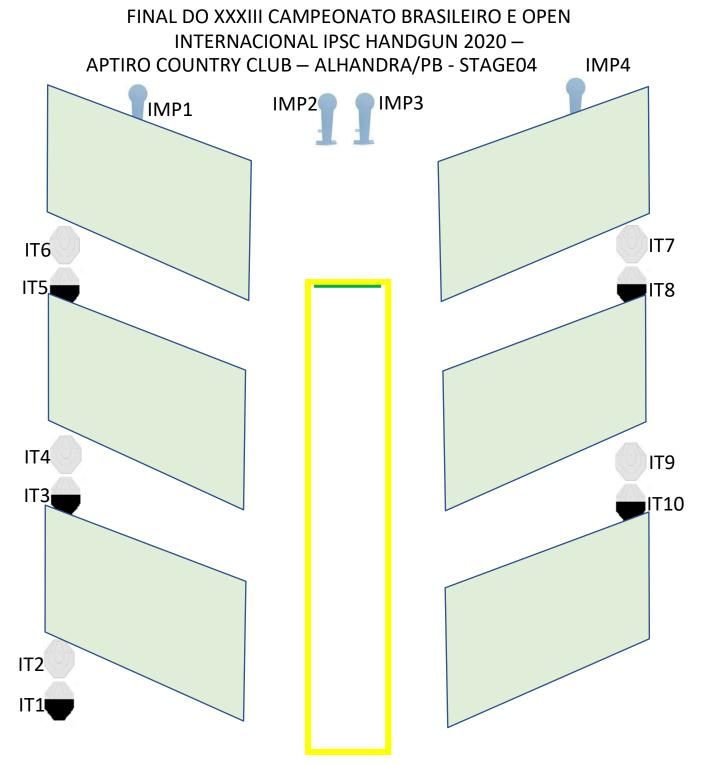
TARGETS: 06 IPSC TARGETS

NUMBER OF ROUNDS TO BE SCORED: 12

START POSITION: INSIDE THE DEMARKED AREA, AS DEMONSTRATED BY R.O.

TIME STARTS: AUDIBLE SIGNAL

PROCEDURE: AT THE SIGN, ENGAGE TARGETS FROM WITHIN THE DESIGNATED AREA HOLDING THE KEG WITH THE WEAK HAND WHILE FIRING SHOTS.



TARGETS: 10 IPSC TARGETS | 4 IPSC MINI POPPERS

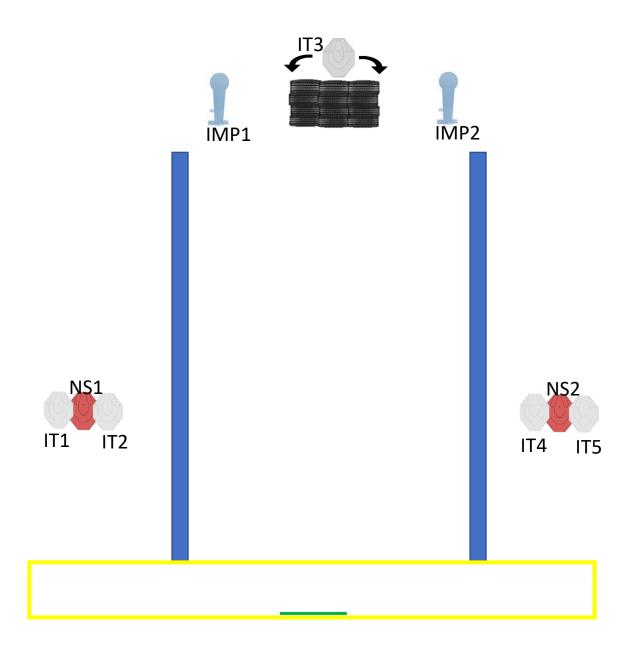
NUMBER OF ROUNDS TO BE SCORED: 24

START POSITION: INSIDE THE DEMARCATED AREA, HEELS TOUCHING START

LINE, AS DEMONSTRATED BY R.O.

TIME STARTS: AUDIBLE SIGNAL

PROCEDURE: AT THE SIGN, ENGAGE TARGETS FROM WITHIN THE DESIGNATED AREA.



TARGETS: 05 IPSC TARGETS | 2 IPSC MINI POPPERS | 2 NO SHOOT

NUMBER OF ROUNDS TO BE SCORED: 12

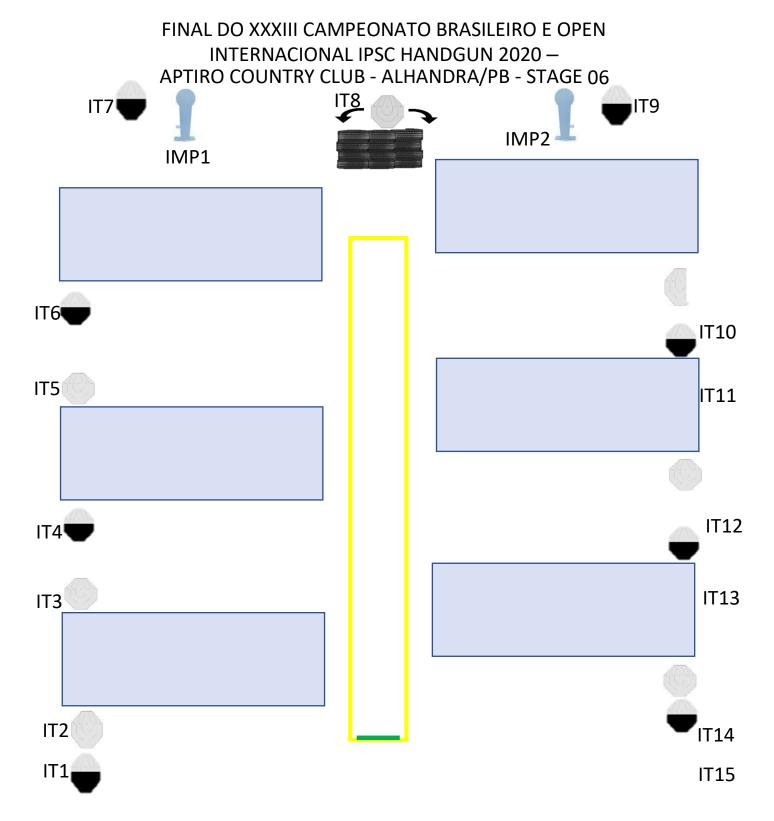
START POSITION: HEELS TOUCHING THE START LINE, AS DEMONSTRATED BY R.O.

TIME STARTS: AUDIBLE SIGNAL

PROCEDURE: AT THE SIGN, ENGAGE TARGETS FROM WITHIN THE DESIGNATED

AREA.

IMP1 AND IMP2 ACTIVATE IT3. MOBILE TARGET REMAINS VISIBLE AT REST.



TARGETS: 15 IPSC TARGETS | 2 MINI IPSC POPPERS

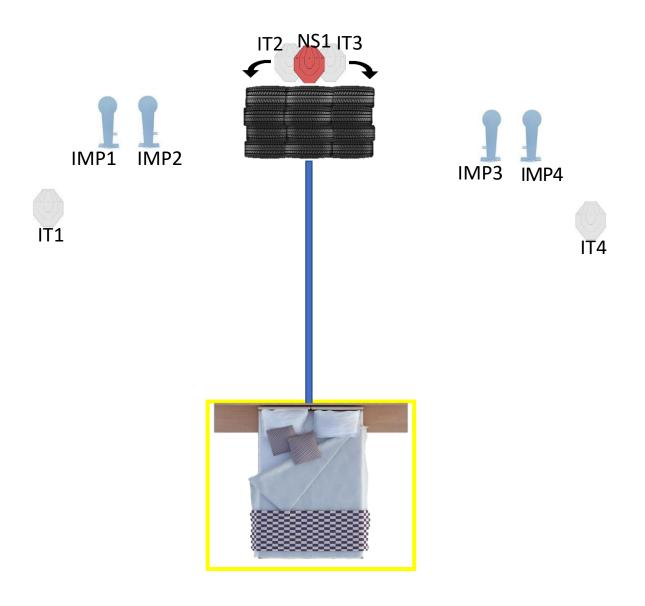
NUMBER OF ROUNDS TO BE SCORED: 32

START POSITION: INSIDE THE DESIGNATED AREA, AS DEMONSTRATED BY R.O.

TIME STARTS: AUDIBLE SIGNAL

PROCEDURE: AT THE SIGN, ENGAGE TARGETS FROM WITHIN THE DESIGNATED AREA.

IMP1 AND IMP2 ACTIVATE IT3. MOBILE TARGET REMAINS VISIBLE AT REST.



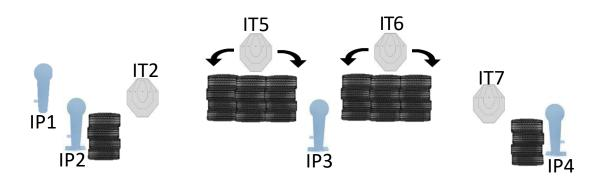
TARGETS: 04 IPSC TARGETS | 4 IPSC MINI POPPERS | 1 NO SHOOT

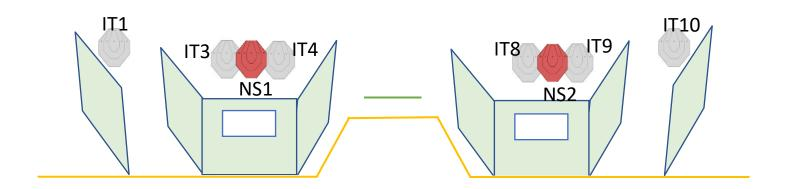
NUMBER OF ROUNDS TO BE SCORED: 12

START POSITION: LAYING ON THE BED, HANDGUN AND MAGAZINES TO BE USED SEPARATED AND OVER MARKS ON BEDSIDES TABLE, AS DEMONSTRATED BY R.O.

TIME STARTS: AUDIBLE SIGN

PROCEDURE: AT THE SIGN, ENGAGE TARGETS FROM WITHIN THE DEMARKED AREA. IMP1 AND IMP2 ACTIVATE IT2, NS1 AN IT3. MOBILE TARGETS REMAINS VISIBLE AT REST.





TARGETS: 10 IPSC TARGETS | 4 IPSC POPPERS | 2 NO SHOOT

NUMBER OF ROUNDS TO BE SCORED: 24

START POSITION: TOES TOUCHING THE START LINE, INSIDE THE DEMARKED AREA, AS

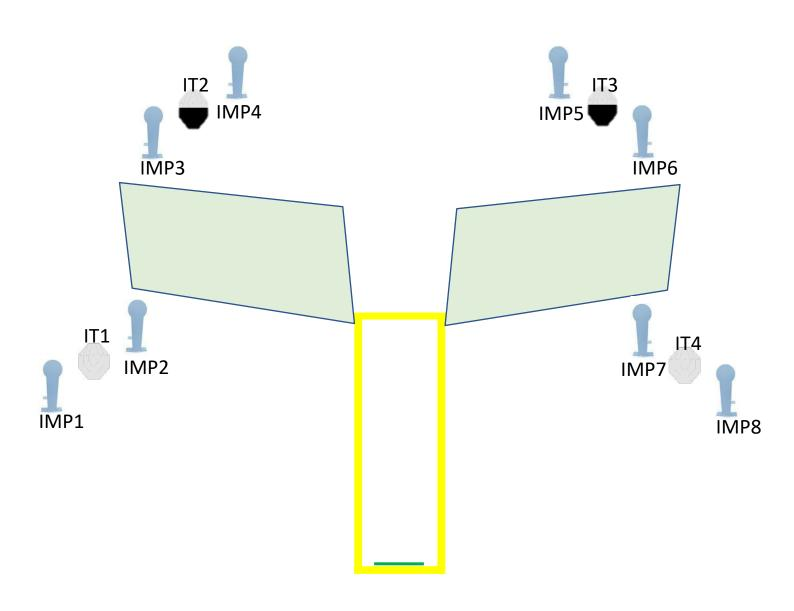
DEMONSTRATED BY R.O.

TIME STARTS: AUDIBLE SIGNAL

PROCEDURE: AT THE SIGN, ENGAGE TARGETS FROM WITHIN THE

DESIGNATED AREA. IMP3 ACTIVATE IT5 AND IT6. MOBILE TARGET REMAINS

VISIBLE AT REST.



TARGETS: 04 IPSC TARGETS | 8 IPSC MINI POPPERS

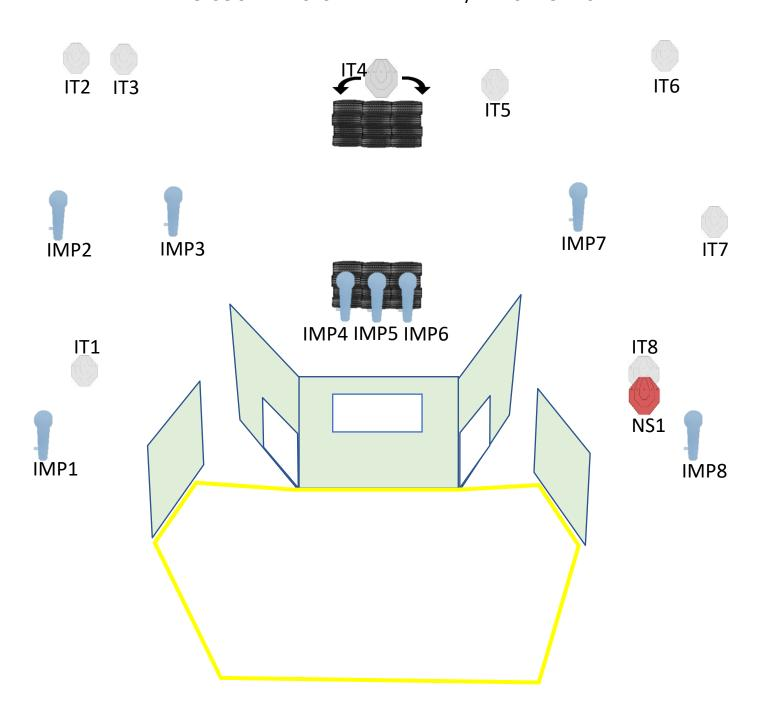
NUMBER OF ROUNDS TO BE SCORED: 12

START POSITION: HEELS TOUCHING THE START LINE, AS DEMONSTRATED BY R.O.

TIME STARTS: AUDIBLE SIGNAL

PROCEDURE: AT THE SIGN, ENGAGE TARGETS FROM WITHIN THE DESIGNATED

AREA. PAPER TARGETS REQUIRE 1 HIT ONLY.



TARGETS: 08 IPSC TARGETS | 08 IPSC MINI POPPERS | 1 NOSHOOT

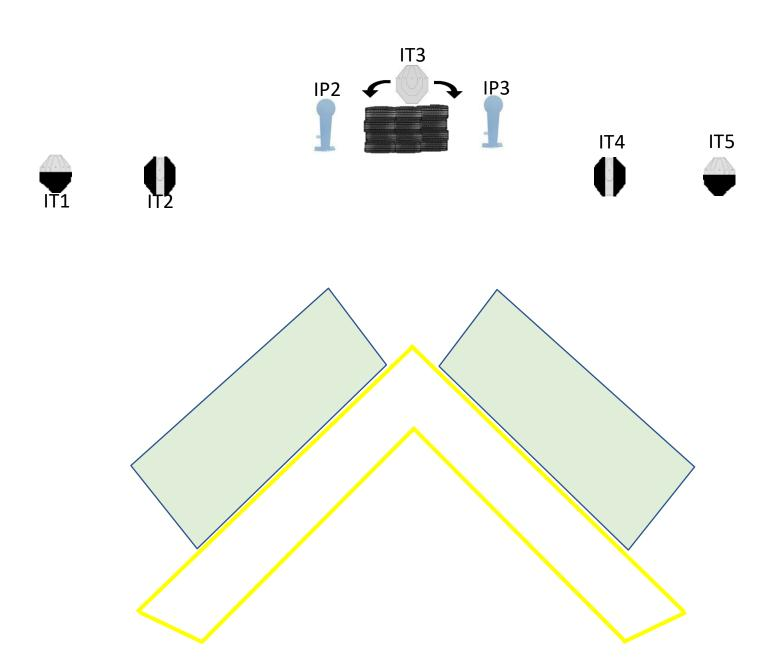
NUMBER OF ROUNDS TO BE SCORED: 24

START POSITION: INSIDE THE DEMARCATED AREA, AS DEMONSTRATED BY

R.O.

TIME STARTS: AUDIBLE SIGNAL

PROCEDURE: AT THE SIGN, ENGAGE TARGETS FROM WITHIN THE DESIGNATED AREA. IMP3 AND IMP7 ACTIVATE IT4. MOBILE TARGETS REMAINS VISIBLE AT REST.



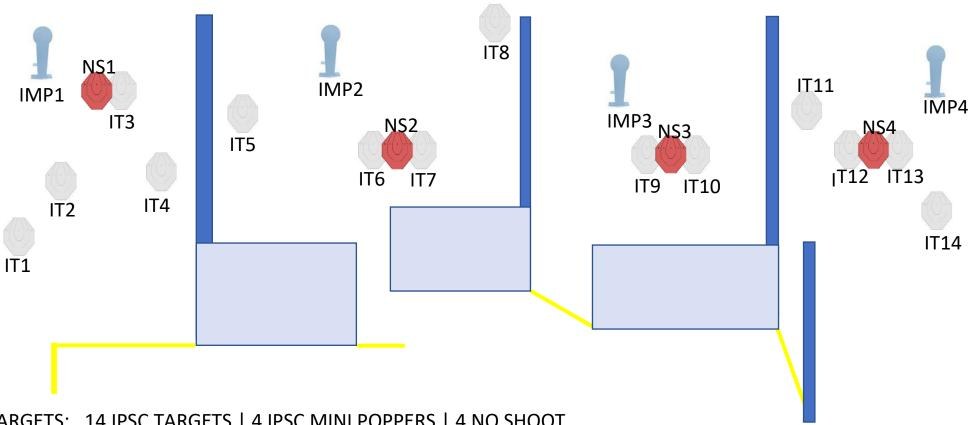
TARGETS: 05 IPSC TARGETS | 4 IPSC POPPERS

NUMBER OF ROUNDS TO BE SCORED: 12

START POSITION: INSIDE THE DEMARCATED AREA, AS DEMONSTRATED BY

R.O. TIME STARTS: AUDIBLE SIGNAL

PROCEDURE: AT THE SIGN, ENGAGE TARGETS FROM WITHIN THE DESIGNATED AREA. IP2 AND IP3 ACTIVATE IT3. MOBILE TARGET REMAINS VISIBLE AT REST.



TARGETS: 14 IPSC TARGETS | 4 IPSC MINI POPPERS | 4 NO SHOOT

NUMBER OF ROUNDS TO BE SCORED: 32

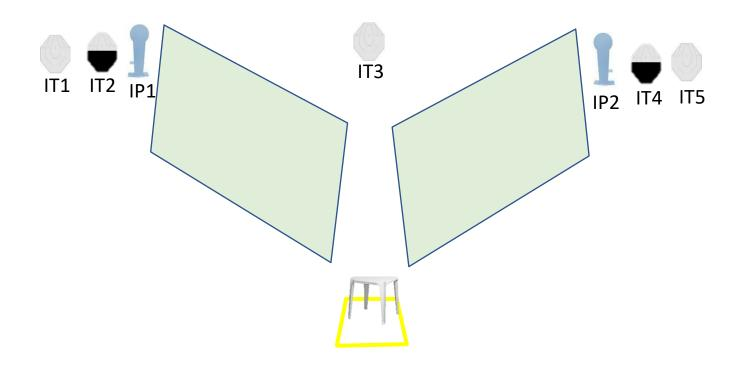
START POSITION: HEELS TOUCHING THE START LINE, AS

DEMONSTRATED BY R.O.

TIME STARTS: AUDIBLE SIGNAL

PROCEDURE: AT THE SIGN, ENGAGE TARGETS FROM WITHIN THE

DEMARCATED AREA.



TARGETS: 05 IPSC TARGETS | 2 POPPERS NUMBER OF ROUNDS TO BE SCORED: 12

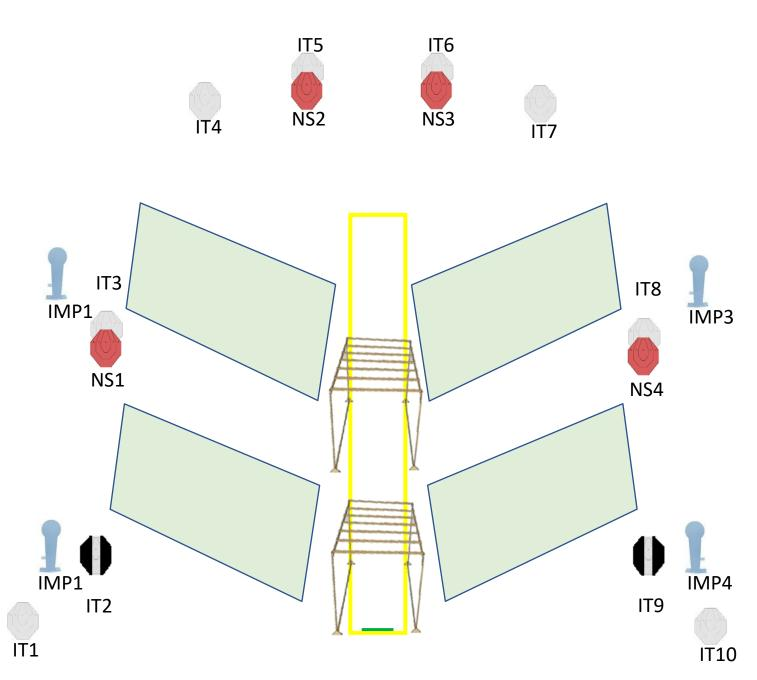
START POSITION: INSIDE THE DEMARKED AREA, HANDGUN AND MAGAZINES TO BE

USED ON THE TABLE, AS DEMONSTRADED BY THE R.O.

TIME STARTS: AUDIBLE SIGNAL

PROCEDURE: AT THE SIGN, ENGAGE THE RIGHT TARGETS WITH THE RIGHT HAND AND THE LEFT TARGETS WITH THE LEFT HAND, INSIDE THE

DESIGNATED AREA. CENTER TARGET IS OPTIONAL.



TARGETS: 10 IPSC TARGETS | 4 IPSC MINI POPPERS | 4 NO SHOOT

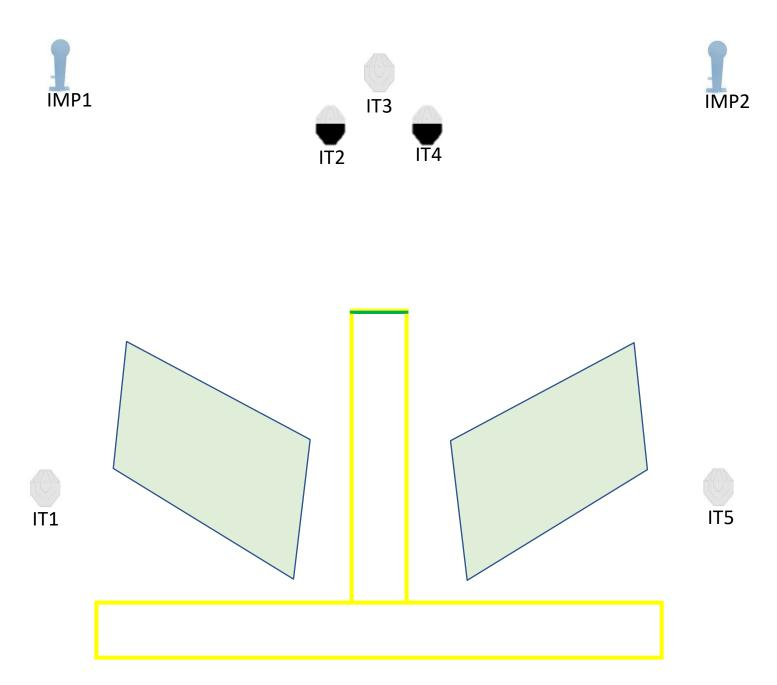
NUMBER OF ROUNDS TO BE SCORED: 24

START POSITION: HEELS TOUCHING THE START LINE, AS DEMONSTRATED BY R.O.

TIME STARTS: AUDIBLE SIGNAL

PROCEDURE: AT THE SIGN, ENGAGE TARGETS FROM WITHIN THE DESIGNATED

AREA. THERE ARE TWO COOPER TUNNELS.



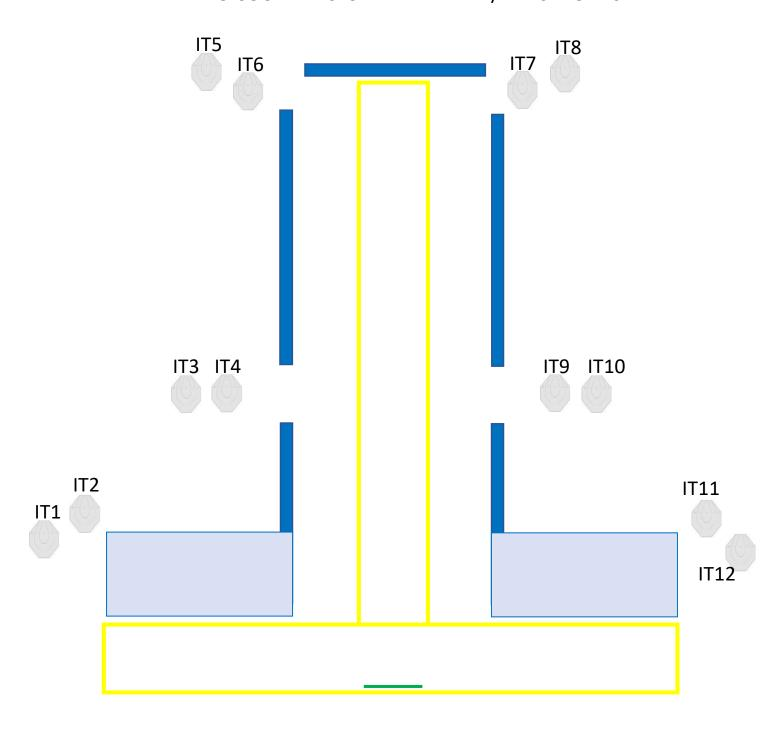
TARGETS: 05 IPSC TARGETS | 2 IPSC MINI POPPERS

NUMBER OF ROUNDS TO BE SCORED: 12

START POSITION: TOES TOUCHING THE START LINE, AS DEMONSTRATED BY R.O.

TIME STARTS: AUDIBLE SIGNAL

PROCEDURE: AT THE SIGN, ENGAGE TARGETS FROM WITHIN THE DESIGNATED



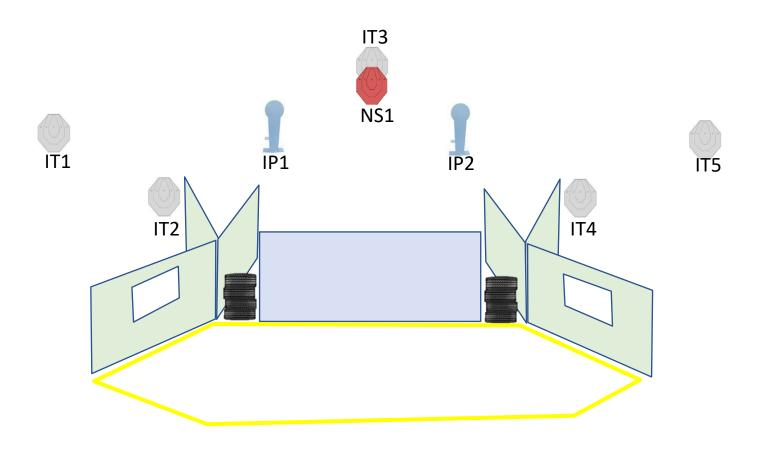
TARGETS: 12 IPSC TARGETS

NUMBER OF ROUNDS TO BE SCORED: 24

START POSITION: HEELS TOUCHING THE START LINE, AS DEMONSTRATED BY R.O.

TIME STARTS: AUDIBLE SIGNAL

PROCEDURE: AT THE SIGN, ENGAGE TARGETS FROM WITHIN THE DESIGNATED AREA.



TARGETS: 5 IPSC TARGETS | 2 POPPERS | 1 NO SHOOT

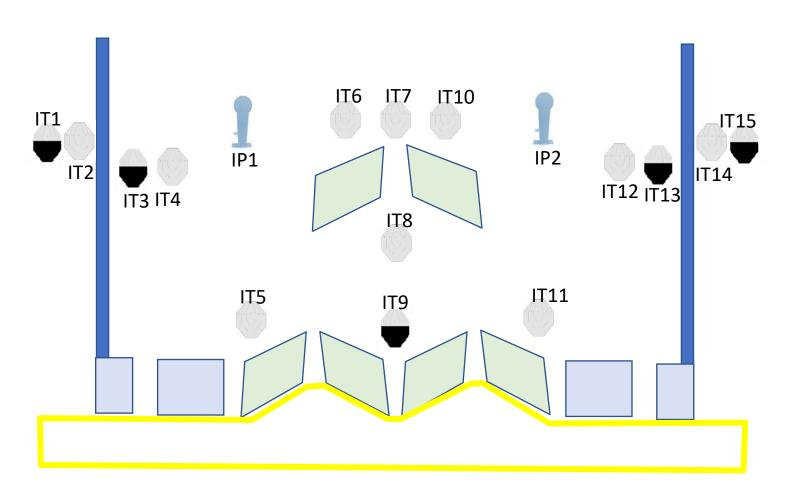
NUMBER OF ROUNDS TO BE SCORED: 12

START POSITION: INSIDE THE DEMARCATED AREA, AS DEMONSTRATED

BY R.O.

TIME STARTS: AUDIBLE SIGNAL

PROCEDURE: AT THE SIGN, ENGAGE TARGETS FROM WITHIN THE DESIGNATED



TARGETS: 15 IPSC TARGETS | 2 POPPERS NUMBER OF ROUNDS TO BE SCORED: 32

START POSITION: INSIDE THE DEMARCATED AREA, AS DEMONSTRATED BY

R.O.

TIME STARTS: AUDIBLE SIGNAL

PROCEDURE: AT THE SIGN, ENGAGE TARGETS FROM WITHIN THE DESIGNATED