

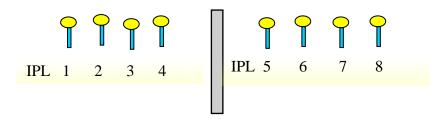


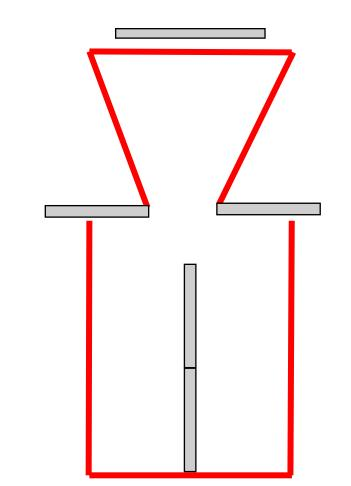





IT 1

Nível III – 11 e 12 de novembro 2021 Rio Verde – GO – Brasil







Targets	2 IPSC TARGET, 8 IPSC METAL PLATE
Minimum number of Rounds	12
The Firearm Ready Condition	LOADED – Option 1
Start Position	The competitor must be standing erect, with the firearm in the ready condition, held in both hands, stock touching the competitor at hip level, barrel parallel to the ground, trigger guard downwards, muzzle pointing downrange with the fingers outside the trigger guard.
Start Signal	Audible signal.
Procedure	After the start signal engage all targets.
Remarks	

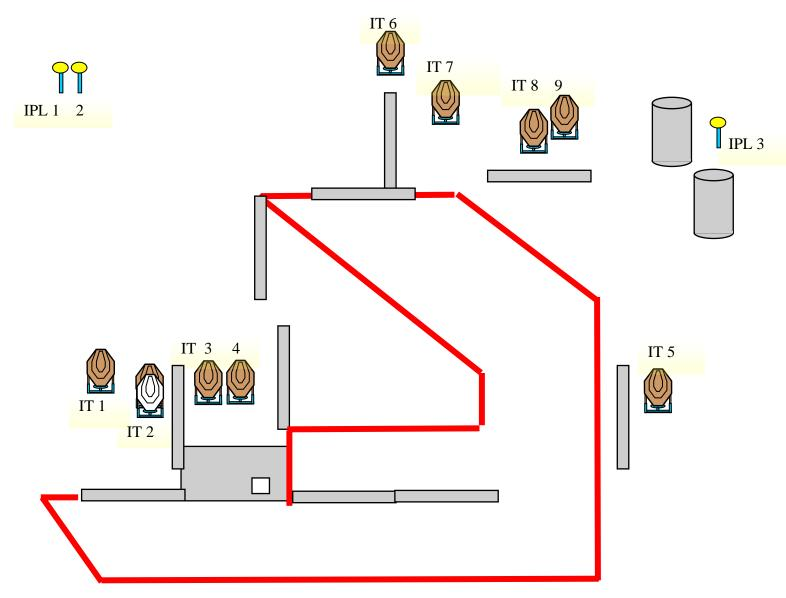








Nível III – 11 e 12 de novembro 2021 Rio Verde – GO – Brasil



Targets	9 IPSC TARGET E 3 IPSC METAL PLATES
Minimum number of Rounds	21
The Firearm Ready Condition	LOADED – Option 1
Start Position	The competitor must be standing erect, with the firearm in the ready condition, held in both hands, stock touching the competitor at hip level, barrel parallel to the ground, trigger guard downwards, muzzle pointing downrange with the fingers outside the trigger guard.
Start Signal	Audible signal.
Procedure	After the start signal engage all targets.
Remarks	-









Nível III – 11 e 12 de novembro 2021 Rio Verde – GO – Brasil

STAGE 3 IPL 5 IPL 3 4 IT 10 11 12 **IT 8** IT 1 IPL 2

Targets	12 IPSC TARGET e 5 IPSC METAL PLATES
Minimum number of Rounds	29
The Firearm Ready Condition	LOADED – Option 1
Start Position	The competitor must be standing erect, with the firearm in the ready condition, held in both hands, stock touching the competitor at hip level, barrel parallel to the ground, trigger guard downwards, muzzle pointing downrange with the fingers outside the trigger guard.
Start Signal	Audible signal.
Procedure	After the start signal engage all targets.

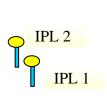


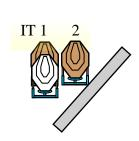


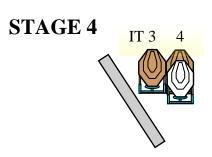


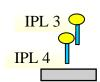


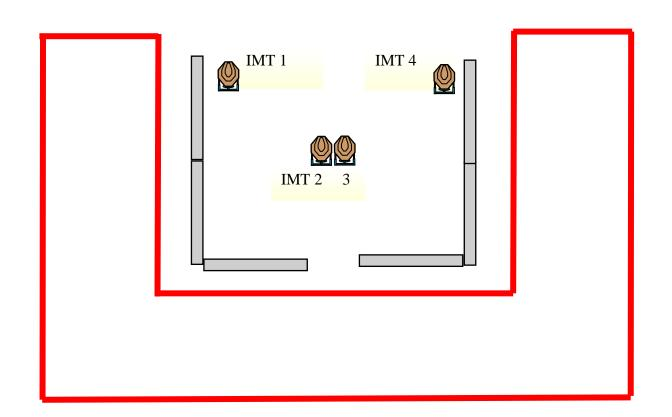
Nível III – 11 e 12 de novembro 2021 Rio Verde – GO – Brasil











Targets	4 IPSC TARGET, 4 IPSC MINI TARGET e 4 IPSC METAL PLATES
Minimum number of Rounds	20
The Firearm Ready Condition	LOADED – Option 1
Start Position	The competitor must be standing erect, with the firearm in the ready condition, held in both hands, stock touching the competitor at hip level, barrel parallel to the ground, trigger guard downwards, muzzle pointing downrange with the fingers outside the trigger guard.
Start Signal	Audible signal.
Procedure	After the start signal engage all targets.



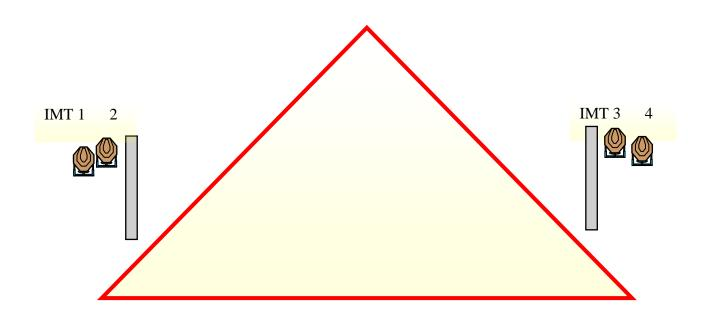






Nível III – 11 e 12 de novembro 2021 Rio Verde – GO – Brasil





Targets	6 IPSC MINI TARGET
Minimum number of Rounds	12
The Firearm Ready Condition	Chamber and magwell EMPTY. (option 3)
Start Position	Standing, inside the area, as demonstrated at picture.
Start Signal	Audible signal.
Procedure	After the start signal engage all targets.
Remarks	



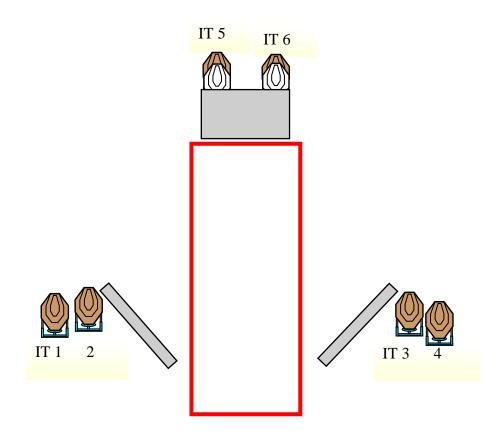








Nível III – 11 e 12 de novembro 2021 Rio Verde – GO – Brasil



Targets	6 IPSC TARGET
Minimum number of Rounds	12
The Firearm Ready Condition	LOADED – Option 1
Start Position	The competitor must be standing erect, with the firearm in the ready condition, held in both hands, stock touching the competitor at hip level, barrel parallel to the ground, trigger guard downwards, muzzle pointing downrange with the fingers outside the trigger guard.
Start Signal	Audible signal.
Procedure	After the start signal engage all targets.
Remarks	-









Nível III – 11 e 12 de novembro 2021 Rio Verde – GO – Brasil

STAGE 7



IMT 2











Targets	4 IPSC MINI TARGET
Minimum number of Rounds	8
The Firearm Ready Condition	LOADED – Option 1
Start Position	The competitor must be standing erect, with the firearm in the ready condition, held in both hands, stock touching the competitor at hip level, barrel parallel to the ground, vtrigger guard downwards, muzzle pointing downrange with the fingers outside the trigger guard.
Start Signal	Audible signal.
Procedure	After the start signal engage all targets.
Remarks	-

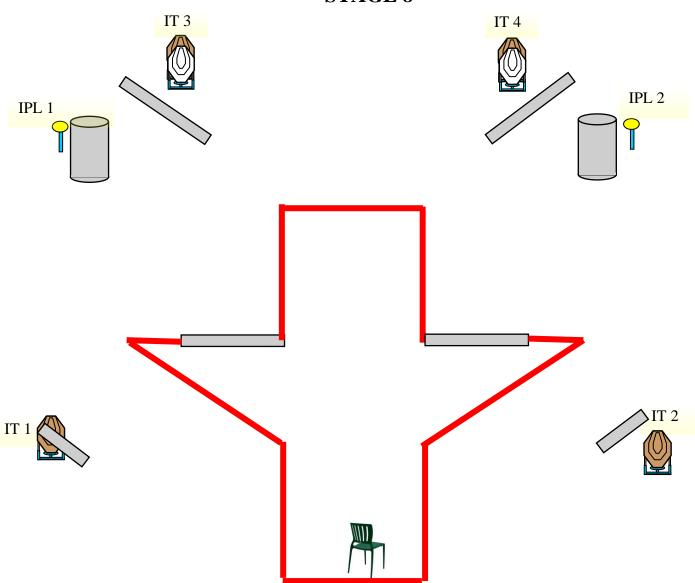








Nível III – 11 e 12 de novembro 2021 Rio Verde – GO – Brasil



Targets	4 IPSC TARGET e 2 IPSC METAL PLATES
Minimum number of Rounds	10
The Firearm Ready Condition	EMPTY chamber, magazine filled and INSERTED. (option 2)
Start Position	The competitor must be sitting in the chair, with the firearm in the ready condition, held ONLY STRONG HAND and stretched arm down, barrel parallel to the ground, trigger guard downwards, muzzle pointing downrange with the fingers outside the trigger guard.
Start Signal	Audible signal.
Procedure	After the start signal engage all targets.



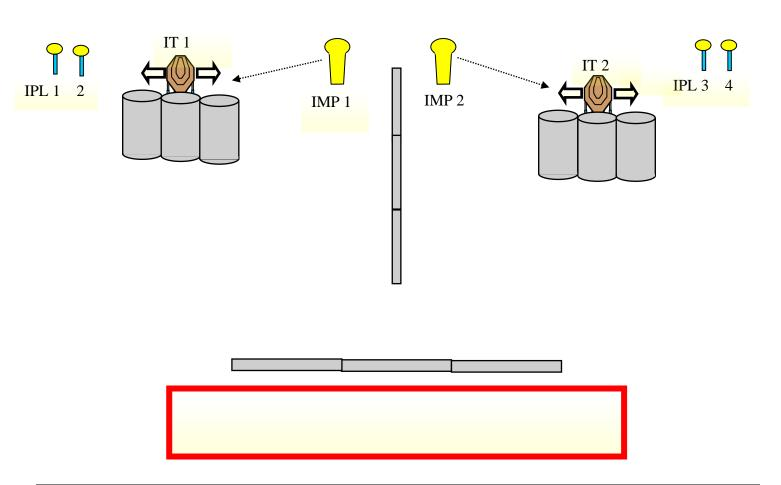






Nível III – 11 e 12 de novembro 2021 Rio Verde – GO – Brasil

Remarks



Targets	2 IPSC TARGET, 4 IPSC METAL PLATE E 2 IPSC METAL MINI POPPER
Minimum number of Rounds	10
The Firearm Ready Condition	LOADED – Option 1
Start Position	The competitor must be standing erect, with the firearm in the ready condition, held in both hands, stock touching the competitor at hip level, barrel parallel to the ground, trigger guard downwards, muzzle pointing downrange with the fingers outside the trigger guard.
Start Signal	Audible signal.
Procedure	After the start signal engage all targets.
Remarks	IMP1 Active IT1 and IMP2 Active IT2 that remains visible at rest.

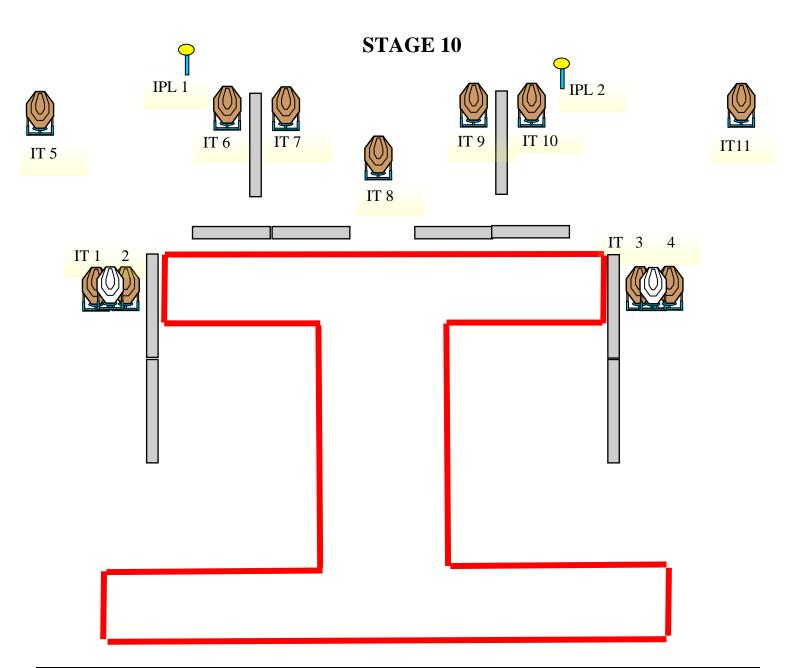








Nível III – 11 e 12 de novembro 2021 Rio Verde – GO – Brasil



Targets	11 IPSC TARGET E 2 IPSC METAL PLATE
Minimum number of Rounds	24
The Firearm Ready Condition	LOADED – Option 1
Start Position	The competitor must be standing erect, with the firearm in the ready condition, held in both hands, stock touching the competitor at hip level, barrel parallel to the ground, trigger guard downwards, muzzle pointing downrange with the fingers outside the trigger guard.
Start Signal	Audible signal.









Nível III – 11 e 12 de novembro 2021 Rio Verde – GO – Brasil

Procedure After the start signal engage all targets. **STAGE 11** IT 10 IT 12 IT 11 IT 9 IT 14 IPL 1 IPL 2 IT 3 IT 2

Targets	15 IPSC TARGET E 2 IPSC METAL PLATE
Minimum number of Rounds	32
The Firearm Ready Condition	LOADED – Option 1
Start Position	The competitor must be standing erect, with the firearm in the ready condition, held in both hands, stock touching the competitor at hip level, barrel parallel to the ground, trigger guard downwards, muzzle pointing downrange with the fingers outside the trigger guard.
Start Signal	Audible signal.



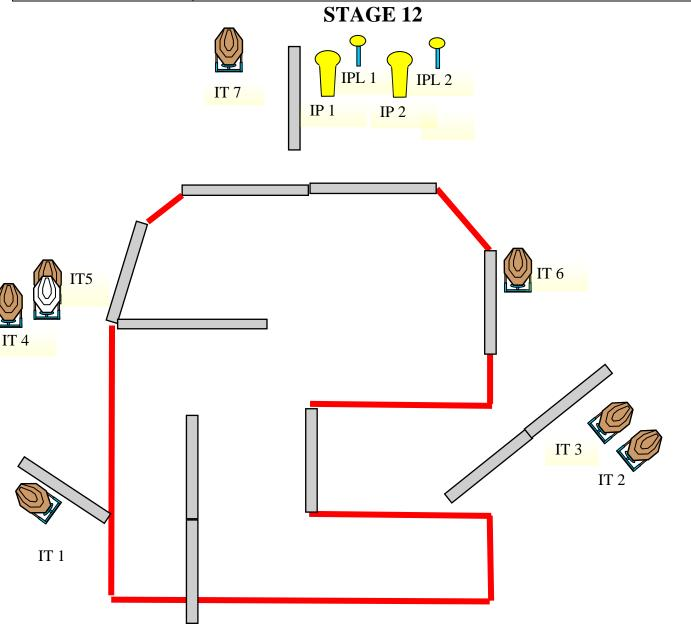






Nível III – 11 e 12 de novembro 2021 Rio Verde – GO – Brasil

Procedure After the start signal engage all targets.



Targets	7 IPSC TARGET, 2 IPSC METAL POPPER E 2 IPSC METAL PLATES
Minimum number of Rounds	18
The Firearm Ready Condition	LOADED – Option 1
Start Position	The competitor must be standing erect, with the firearm in the ready condition, held in both hands, stock touching the competitor at hip level, barrel parallel to the ground, trigger guard downwards, muzzle pointing downrange with the fingers outside the trigger guard.
Start Signal	Audible signal.
Procedure	After the start signal engage all targets.



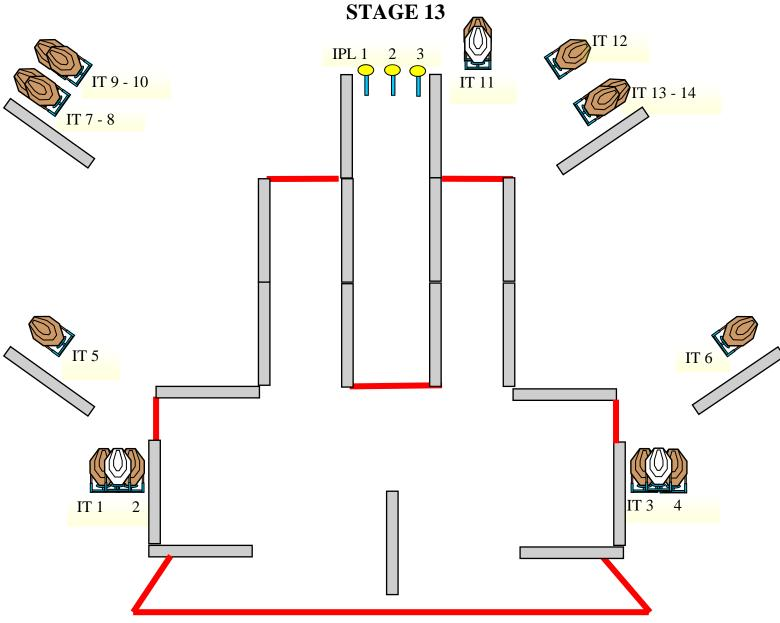






Nível III – 11 e 12 de novembro 2021 Rio Verde – GO – Brasil

Remarks



Targets	14 IPSC TARGET E 3 IPSC METAL PLATES
Minimum number of Rounds	31
The Firearm Ready Condition	LOADED – Option 1
Start Position	The competitor must be standing erect, with the firearm in the ready condition, held in both hands, stock touching the competitor at hip level, barrel parallel to the ground, trigger guard downwards, muzzle pointing downrange with the fingers outside the trigger guard.
Start Signal	Audible signal.





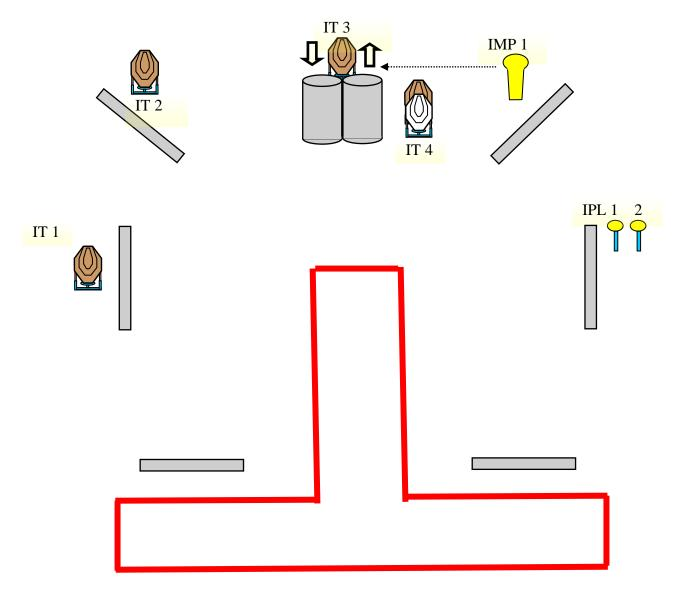




Nível III – 11 e 12 de novembro 2021 Rio Verde – GO – Brasil

Procedure

After the start signal engage all targets.



Targets	4 IPSC TARGET, 1 IPSC METAL MINI POPPER E 2 IPSC METAL PLATES
Minimum number of Rounds	11
The Firearm Ready Condition	LOADED – Option 1
Start Position	The competitor must be standing erect, with the firearm in the ready condition, held in both hands, stock touching the competitor at hip level, barrel parallel to the ground, trigger guard downwards, muzzle pointing downrange with the fingers outside the trigger guard.
Start Signal	Audible signal.
Procedure	After the start signal engage all targets.





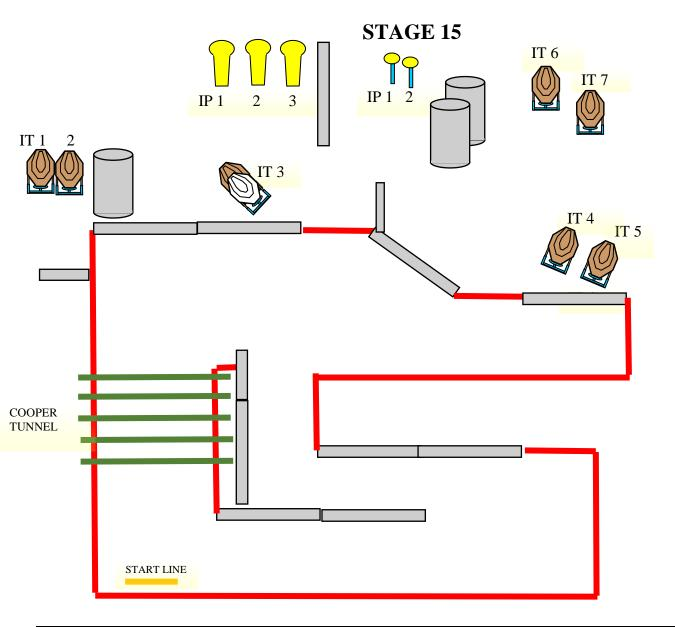




Nível III – 11 e 12 de novembro 2021 Rio Verde – GO – Brasil

Remarks

IMP1 Active IT3 that remains visible at rest.



Targets	7 IPSC TARGET, 2 IPSC METAL PLATES e 3 IPSC METAL POPPER
Minimum number of Rounds	19
The Firearm Ready Condition	LOADED – Option 1
Start Position	Standing within the designated area with your heels touching the START LINE as demonstrated at picture
Start Signal	Audible signal.
Procedure	After the start signal engage all targets, there is a Cooper Tunel.









Nível III – 11 e 12 de novembro 2021 Rio Verde – GO – Brasil

Remarks

IT 10 IT 7 IPL 3 IT 2

Targets	10 IPSC TARGET e 3 IPSC METAL PLATES
Minimum number of Rounds	23
The Firearm Ready Condition	LOADED – Option 1
Start Position	The competitor must be standing erect, with the firearm in the ready condition, held in both hands, stock touching the competitor at hip level, barrel parallel to the ground, trigger guard downwards, muzzle pointing downrange with the fingers outside the trigger guard.
Start Signal	Audible signal.
Procedure	After the start signal engage all targets.



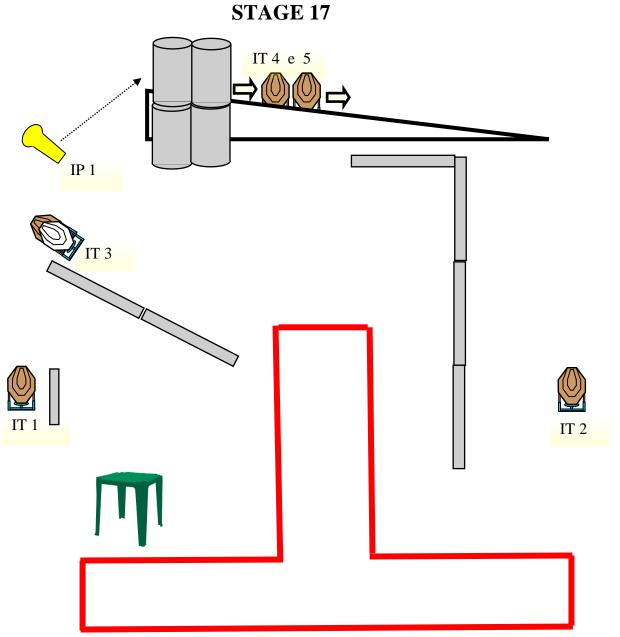






Nível III – 11 e 12 de novembro 2021 Rio Verde – GO – Brasil

Remarks -



Targets	5 IPSC TARGET e 1 IPSC METAL POPPER
Minimum number of Rounds	11
The Firearm Ready Condition	Chamber and magwell EMPTY, gun and the chargers to be used on the table.(option 3)
Start Position	Standing, inside the area, as demonstrated by RO
Start Signal	Audible signal.
Procedure	After the start signal engage all targets.





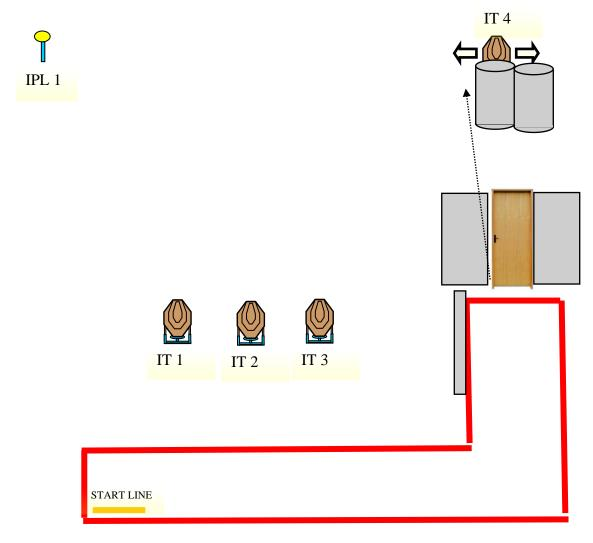




Nível III – 11 e 12 de novembro 2021 Rio Verde – GO – Brasil

Remarks

IP1 active IT4 e IT5 that remains visible at rest.



Targets	4 IPSC TARGET E 1 IPSC METAL PLATES
Minimum number of Rounds	9
The Firearm Ready Condition	LOADED – Option 1
Start Position	Standing within the designated area with the heels touching the STARTLINE, as demonstrated by RO.
Start Signal	Audible signal.
Procedure	After the start signal engage all targets.
Remarks	Open the door to activate IT 4 that remains visible at rest.